
PRODUCERS OF NATURAL STONE

residential and commercial building and landscape stone



Cut Drywall

EDEN | CHILTON | OAKFIELD | EMPIRE VALDERS | MOUNTAIN CREST

CONSISTENCY IS KEY! Our natural cut drywall products are selected and graded to the highest tolerances in the industry. This attention to detail allows for quicker installation, saving you time and money. The final results are tighter joints and cleaner lines throughout the project. Our traditional cut drywall is cut eight inches deep for superior performance and durability, and graded by one inch height increments. Optional depths are also available, please see chart.

Cut Drywall coverage per facial foot	
Depth	Approx. coverage/ton
6"	30 sq. ft
8"	20 sq. ft
10"	17.5 sq. ft
12"	15 sq. ft
14"	12.5 sq. ft

About the cover...

Custom Weathered Bago Veneer, Valders Pavers, Eden Lily Pad Steps, Eden Flagstone, and Chilton Weathered Edge Drywall



ALSO AVAILABLE IN....

Mountain Crest - Various shades of light to deep gray. Known for the same straight, stackable lines found in our Eden products.

Valders - Sawn top and bottom for maximum consistency. Available in shades of dovewhite, gray and buff.

Oakfield - Rustic lines and textures available in buff to gray tones.

Chilton - Deep range of gray tones with gentle variances in thickness.

Empire - Rugged Sandstone with tones from buff to burnt orange.



Ledgestone Steppers

EDEN | CHILTON | OAKFIELD | VALDERS CHESTNUT | MOUNTAIN CREST

An alternate use for *STEPPERS* is to build a Ledgestone Retaining Wall. This particular stone is graded in tight vertical thicknesses for easy installation.












Weathered Edge Drywall







Outcropping

EDEN | CHILTON | CHESTNUT GLACIAL

ADD GRANDEUR WITH OUTCROPPING.

This wonderfully versatile product gives character to any project. We offer a variety of sizing options graded by the weight of each piece. Available sizes: 1-2 man, 2-3 man, bobcat, and special sizing. Our quarries have been known to produce special pieces up to 15' in length! Heights are categorized in 4" increments: 6-10", 8-12" and 12-16".








Eden Outcropping – Available in gray, buff and golden tones.

Chilton Weathered Edge Outcropping – Shades of brown, buff, lavender, rust, red and orange.

Chestnut Outcropping – Sandstone in tones of medium brown to tan.

Glacial Outcropping – Produced from our Valders quarry in tones of buff, rust and gray.







ESTIMATING YOUR OUTCROPPING ORDER

Determine the Length, Height and Depth of the wall you would like to build. Multiply the dimensions by the weight of the material to get your estimate.

Length x Height x Depth x 150 (pounds per cubic foot.) Divide the total by 2,000 (pounds per ton) to get your estimated total tonnage for the project. If calculating by the piece, use 165 pounds per cubic foot.








Chilton Character Boulders


SIMPLY AESTHETIC Looking for something distinctive to highlight your project? Look no further than Chilton Character Boulders. These ancient pieces owe their rare weathering and stratification to mother nature. Each boulder is unique and available in various, non-stackable sizes from 1'-4'. Our customers have used these pieces creatively from stand-alone elements to benches, table bases and even water features.











Holey Boulders

Holey Boulders have the same aged appearance of character boulders in a larger, stackable product. These pieces are untouched by man and provided to you as nature made them. A variety of sizes are available from 1-2 man, 2-3 man and bobcat. Larger pieces may also be available.



Granite Boulders

BEBOLD WITH GRANITE! Functional beauty is what you find with Granite Boulders. Years of water erosion round these pieces for a soft, organic feel. Colors range from a blend of pink, buff, blue and gray with the distinctive black sparkle of granite. Available in graded increments from 8'' - 12'', 12'' - 18'', 18'' - 24'', etc up to 6'.



Gunmetal Granite Boulders



"Gunmetal" refers to the dark, charcoal color of these fractured granite chunks. The sharp angles and crisp lines of this product lend distinction and give an extra edge to your project.





Steps

STEP UP TO EDEN

Lily Pad Steps – Irregular shape with a hand rockfaced edge.

Eden Custom Steps – Each step is cut to your specifications with a hand rockfaced edge or a natural weathered edge. Bottoms can be sawn at your request for tight dimensional tolerances.

Valders Custom Steps – Sawn to your requirements and sandblasted for a slip resistant surface. The front edge is then hand rockfaced for a rustic, natural look.

Snapped Steps* - (Quarry Run Steps) Snapped on all four sides with natural top and bottom.

*Outcropping for Steps** – Flat, stackable pieces of outcropping graded specifically for steps.

*Available in Eden, Mountain Crest, Chilton and Chestnut material.


















EDEN | CHILTON | MOUNTAIN CREST OAKFIELD | CHESTNUT | BLUESTONE AUTUMN BLUFF | VALDERS

PERFECTION IN PATIOS Create a stunningly natural foundation for your backyard oasis with our wide selection of flagstone material. The rustic shape and size of each piece give an organic feel to each unique installation. Colors are available in Eden, Chilton, Mountain Crest, Oakfield, Chestnut, Bluestone, Autumn Bluff, and Valders. Our material is graded by thickness: 1-1½", 2", 2½" +/-

Valders Flagstone is available in Dovewhite and Buff. Each piece is sandblasted for slip resistant finish.











VALDERS BUFF SANDBLASTED TEXTURE, BRUSHED WITH CHIPPED EDGES

VALDERS VARIEGATED BUFF, LIGHT SANDBLAST WITH CHIPPED EDGES 16

Pavers


EDEN | VALDERS | BLUESTONE





ELEGANT DIMENSIONS Pavers deliver crisp lines and contemporary patterns to your design. The natural cleft texture provides a non-slip surface that is stylish, yet still comfortable for bare feet. Pavers are available in Eden, Bluestone and all shades of Valders material.*

*Valders colors include Dovewhite Blush, Platinum, Dovewhite, Light Buff, Gray and River Bluff.







Lawn Edging

AN EDGE ABOVE THE REST Detail your design by adding Lawn Edging. This element visually separates specific areas as it retains your decorative aggregate from your lawn or walkway. Available in Eden, Chilton and Valders, Lawn Edging can be tumbled for a softer, antiqued effect.













Tumbled Pavers

Welcome your guests with an elegant cobblestone walkway or patio constructed with Eden, Chilton or Valders Tumbled Paving. Tumbling adds a subtle aging to the pavers by literally tumbling the material against other stones. Available in 5" x 5", 5" x 10" or custom sizes. Eden and Chilton material is typically 4"-5" thick while Valders is typically 3 5/8". Custom thicknesses are also available.







Valders Rustic Pavers


TASTEFUL TERRACES Look to Valders Rustic paving as a stylish alternative to traditional paving products. The edges are snapped instead of sawed to size. This process cuts down on cost, making Rustic Pavers more affordable but no less beautiful than our other paving products.







Custom Stone Signage








SAY IT IN STONE!

Stone signage is a sophisticated way to identify your property. You may hand select your sign piece, or our talented sales team will be happy to find a piece that matches your specifications. Custom designs, logos and text can be engraved into the material and highlighted in your favorite color. The sky is the limit when it comes to designing your personal signage.






Specialty Pieces

IMAGINATION What can we make out of stone? You name it! If you are interested in features and accent pieces for your landscape project, our skilled personnel will assist you in the design process. You have the ability to create something that is as unique as you are. Take a look at a few of our favorite examples to get your creative juices flowing!















EDEN ROYAL CHATEAU, EDEN HEARTH, ARCH, AND CHIMNEY CAP











character beauty satisfaction.



EDEN STONE COMPANY, INC.

W4520 Lime Road | Eden, WI 53019 | P: 800.472.2521 | F: 920.477.7000 | www.edenstone.net

VALDERS STONE & MARBLE, INC.

318 West Washington Street | Valders, WI 54245 | P: 800.569.2156 | F: 920.775.4087 | www.valdersstone.com QUARRY LOCATIONS

Eden • Chilton • Oakfield • Stevens Point • Valders

Let Eden Stone Company and Valders Stone & Marble provide you with additional landscaping and building stone options. Please find below a few of our veneer and specialty products offered.

